Moodle



New Moodle LMS: Guide

By: Rajaa Zeidan, IT Support



Agenda

- > Introduction
- Dashboard
- > Course overview



What is Moodle?

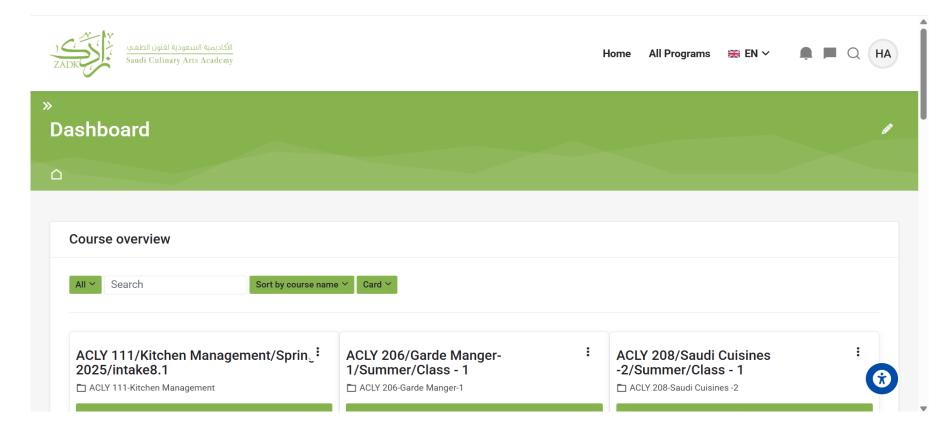
Moodle is an online Learning Management System (LMS) where you can access all your course materials, submit assignments, take quizzes, and communicate with your instructors and classmates. It's designed to make learning more organized and accessible, whether you're in class or studying from home.





Dashboard

- This is how your dashboard will look like as you log-in
- You will be able to view/access your currently enrolled courses



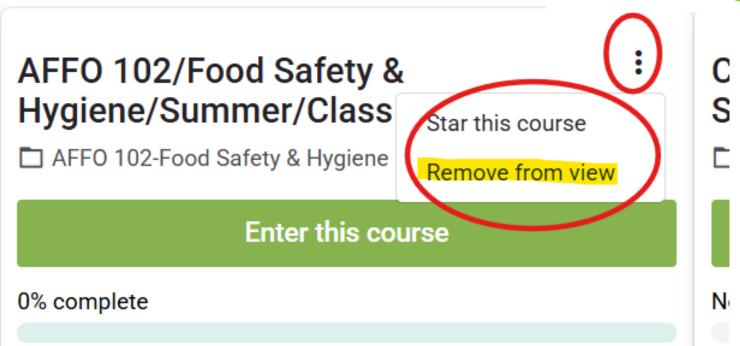




Dashboard



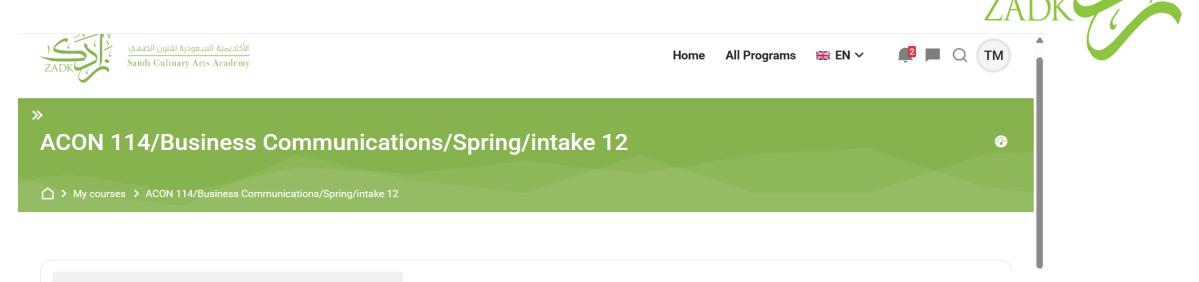
If you happen to see a course from your past semester, you can remove that course from view by pressing on the 3 dots in the top right corner and then choosing "remove from view".



If you have accidently removed a course from your dashboard, you can easily restore it by searching for the course using the search bar on the dashboard and re-adding it to your view.



Course Overview



Announcements

Scheme of Work - SOW

Week 1 - Chapter 1 - 5

Project Outline

General

- This is an overview of how your course will look like.
- You will be able to access:
 - o your assignments
 - the reading material
 - o announcements
 - o Etc..



Reporting IT Issues



If you face any technical issues or have any questions, please don't hesitate to contact us!

Student IT Support email:

studentitsupport@zadk.com.sa





Thank You!

